

QUEEN VICTORIA DECK PLANS



Deck 11

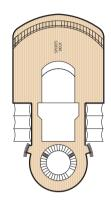
Deck 10

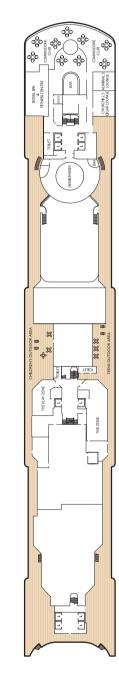


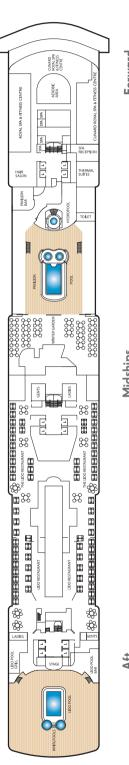
Forward

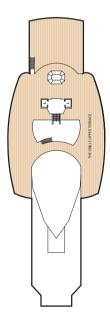
Midships











Ship facts

Entered Service:	2007
Refit:	December 2010
Country of Registry:	Bermuda
Speed:	23.7 knots
Gross Tonnage:	90,000 GRT
Guest Capacity:	1,990
No. of Crew:	981
Length:	964.5 feet
Width:	106 feet
Draft:	25.9 feet





QUEEN VICTORIA DECK PLANS

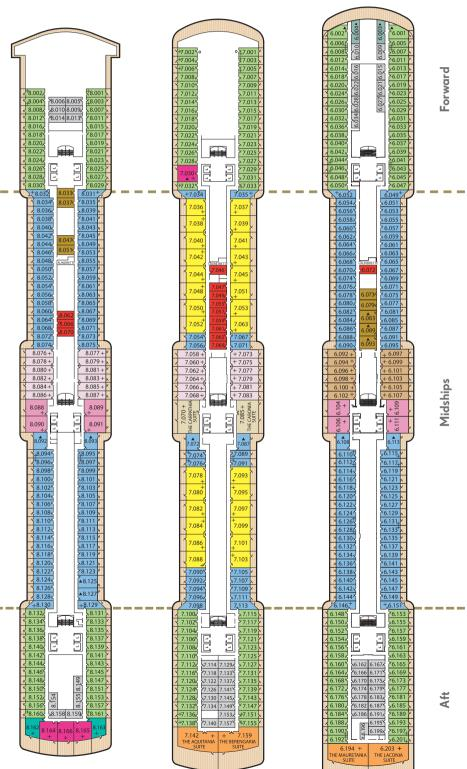
Stateroom Category

Grand Suites Aft	High Decks 6,7	QI
Master Suites Midships	High Deck 7	Q2
Penthouse Midships	High Decks 4,5,6,8	Q 3
Midships	High Deck 7	Q4
Queens Suites Aft	High Decks 4,5,8	Q 5
Forward/Aft	High Decks 4,5,7,8	Q6
Princess Suites Midships	High Decks 7,8	PI
Midships/Forward	High Decks 4,5,6	P2
Balcony Midships	High Decks 4,5,6,7,8	BA
Forward/Aft	High Decks 4,5,6,7,8	BC
Balcony (partially obstructed view)× Midships High Deck 5 CA		
Oceanview Midships	Low Deck 1	EB
Forward	High Deck 6	ED
Forward/Aft	Low Deck 1	ED
Oceanview (obst Midships	ructed view) * High Deck 4	FA
Deluxe Inside Midships	High Deck 6,8	GA
Midships	Low Deck 1	GB
Standard Inside Midships	High Decks 4,5,6,7,8	IA
Forward/Aft	High Decks 4,5,6,7,8	ю

Deck 8 (High) (Royal, Queens & Princess Suites & Staterooms 8.001-8.166)

Deck 7 (High) (Grand, Master, Queens & Princess Suites, Penthouses & Staterooms 7.001-7.159)

Deck 6 (High) (Grand Suites, Penthouses, Princess Suites & Staterooms 6.001-6.203)



Key to symbols

- L Lift
- Indicates 2 lower berths and 1 upper berth
 Indicates 3rd berth is a sinale sofabed
- Indicates 3rd berth is a single sofabed
 Indicates 3rd and 4th berth is a
- single sofabed and one upper bed
- ★ Staterooms have views obstructed by lifeboats
- ➤ Views partially obstructed by lifeboat mechanism
- ▲ Wheelchair accessible
- Staterooms 7.001 & 7.002 shaded by Bridge Wings
- Staterooms 6.003 & 6.004 have forward facing ocean views
- Staterooms 4.001-4.042, Deck 4 Forward, have metal fronted balconies

